

Original Research Article

doi: <http://dx.doi.org/10.20546/ijcmas.2016.501.005>

**Marine yeasts as feed supplement for Indian white prawn
Fenneropenaeus indicus: Screening and Testing the Efficacy**

Pathissery J. Sarlin^{1,2*} and Rosamma Philip¹

¹Department of Marine Biology, Microbiology and Biochemistry, Cochin University of Science and Technology, Fine Arts Avenue, Cochin-16, Kerala, India

²Department of Zoology, Fatima Mata National College, Kollam, India

**Corresponding author*

A B S T R A C T

Keywords

Marine yeast,
Fenneropenaeus indicus,
Candida sake
S165,
Debaryomyces hansenii

Article Info

Accepted:
08 December 2015
Available Online:
10 January 2016

25 marine yeasts were used for the study based on their performance in a feeding experiment in *Fenneropenaeus indicus*. In the present study, the yeast incorporated feeds were found to be giving better performance in terms of various growth parameters in shrimps compared to the control feed. Yeast wise variation could be noted in the performance, which may be due to the variation in the protein, lipid, and carbohydrate and vitamin profile of the yeast biomass. Production (weight gain) was found to be more than twice for some of the yeast diets when compared to the control (free of yeast) and it was found to be significantly different for all the animals fed on yeast diets. The study showed that *Candida sake* S165, *Debaryomyces hansenii* S8, *Candida utilis* S186 and *Debaryomyces hansenii* S100 supported better growth in prawns compared to other strains. The study showed that marine yeasts can serve as potential feed supplements in aquaculture.

Introduction

Yeasts are a rich source of proteins and B-complex vitamins. They have been used as supplements in animal feeds to compensate for amino acid and vitamin deficiencies of cereals, and are recommended as a substitute for soybean oil in diets for fowl (Gohl, 1991). Yeast products (primarily brewer's yeast and baker's yeast) are frequently used as feed ingredients in aquaculture because of the nutritional value of these products,

which include proteins, lipids, B-complex vitamins etc (Mahnken, 1991; van derMeeren, 1991). Yeast based diets are rich in proteins, lipids, attractants and other nutrients. Some of the yeast species used as fishmeal substitutes are *Candida* sp., *Kluveromyces* sp. and *Phaffia* sp. Among unconventional protein sources, Single Cell Protein (SCP) of microbial origin appears to be a promising candidate. Many workers

have reported partial replacement of fishmeal with yeast, bacteria and soybean protein (Bergstrom, 1979; Spinelli *et al.*, 1978).

The protein component ranged from 29 to 63%, carbohydrate 21-39% and fat 1 to 23%. Protein content was found to be comparatively high in *Candida*, *Saccharomyces*, *Torula* and *Geotrichum*. *Phaffia* was reported to contain 23% fat (Sanderson and Jolly, 1994) and comparatively less protein (22%). Carbohydrate expressed as NFE was maximum in *Torulopsis* and *Candida* (Kamel and Kawano, 1986). Another concern with SCP is their high concentration of nucleic acids, ranging from 5-12% in yeast and 8-16% in bacteria (Schulz and Oslage, 1976). In brewer's yeast, nucleic acid nitrogen is present mostly in the form of RNA and represents about 20-25% of the nitrogen (Rumsey *et al.*, 1991b).

Baker's yeast, *Saccharomyces cerevisiae*, chemically treated with sulfhydryl compounds to improve its digestibility were tested on juvenile *Mercenaria mercenaria* (Lavens *et al.*, 1989; Coutteau *et al.*, 1990). Such a yeast-based diet has proven to be a valuable algal substitution in the larval culture of marine shrimps (Naessens-Foucquaert *et al.*, 1990). In juvenile Sydney rock oyster spat (Brown *et al.*, 1996), substitution with 86% (dry weight basis) live yeasts produced a weight increase, 63-81% of those obtained on algal diet.

Rumsey *et al.* (1990) showed that the lower performance of fish fed diets containing high levels of brewer's yeast may be caused by intact yeast cells, as probably not all intracellular ingredients become available to the fish. Rumsey *et al.* (1991b) found that digestibility of intact brewer's yeast in rainbow trout is significantly lower than that

of disrupted cells. In accordance to this finding, Rumsey *et al.* (1990) observed that brewer's yeast could replace 50% of total nitrogen in the diet of lake trout when the yeast cell walls were disrupted but growth depression was observed when intact yeasts were used.

The efficacy of live yeasts as diet compliments in aquaculture diets have been tested by many workers (Coutteau *et al.*, 1991; Roques and Dussert, 1991; Coutteau *et al.*, 1993; Coutteau *et al.*, 1994) as substitutes for algae. *Phaffiarhodozyma* is a species of yeast, containing astaxanthin, the most abundant carotenoid in the marine environment (Johnson and Ann, 1991).

In contrast, it has been shown that common carps can utilize a high percentage of their dietary protein requirement from the yeasts *Candida tropicalis*, *Candida utilis* and *Candida lipolytica* with better results than those obtained with soybean or meat and bone meal. For carp larvae diets, it has been shown that from 62 to 88% of *Candida utilis* and *Candida lipolytica* can be used in combination with other materials such as fishmeal and other animal by-products (Attack *et al.*, 1979; Hccht and Viljoen, 1982; Dabrowski *et al.*, 1983; Alami-Durante *et al.*, 1991).

Experiments conducted on diets for tilapia (*Oreochromis mossambicus*) to evaluate the effects of substituting animal protein with a mixture of plant feed stuffs including 25, 30, 35, 40 and 45% of the protein with torula yeast (*Candida utilis*), 20% with soybean meal and 15% with Alfaalfa Leaf protein Concentrate (ALC). Feeding efficiency was compared against a diet with fishmeal as the sole protein source and the results showed that 30% yeast diet showed the best growth performance.

The results suggested that it is possible to replace upto 65% of animal protein with a mixture of plant proteins, including 30% torula yeast, in tilapia fry diets without adverse effects on fish performance and culture profit (Novoa *et al.*, 2002). Experiments conducted on Nile tilapia (*Oreochromis niloticus*) evaluated the effects of three types of probiotics, two bacteria and one yeast on growth performance. Three diets were formulated with the optimum protein level (40%) for tilapia fry 1) supplemented at 0.1% with a bacterial mixture containing *Streptococcus faecium* and *Lactobacillus acidophilus* 2) supplemented at 0.1% with the yeast *Saccharomyces cerevisiae*; and 3) control diet without supplements. Of the four treatments, the 40% protein diet supplemented with yeast produced the best growth performance and feed efficiency, suggesting that yeast is an appropriate growth stimulating additive in Tilapia cultivation (Lara-Flores *et al.*, 2003). Growth appeared to increase with the amount of protein in the diet. The protein requirement for optimal growth of *Penaues monodon* has been reported to be between 35-61% (Lee, 1970; Ting, 1970; Chen and Liu, 1971; Deshimaru and Kuroki, 1975; New, 1976; Lin *et al.*, 1981; Alava and Lim, 1983; Shiau *et al.*, 1991). This work is focused on screening and testing the efficacy of marine yeasts as a feed supplement in *Fenneropenaeus indicus* and selection of the potential yeasts for aquaculture applications.

Materials and Methods

Selection of Strains

Representative isolates (25 numbers) of various genera were selected for nutritional quality evaluation. Following were the strains subjected to proximate composition analysis *i.e.* S3, S8, S13, S28, S30, S42,

S48, S50, S56, S69, S70, S81, S87, S100, S165, S169, S170, S186, S297, S303, S382, S394, S425, S434, and S437.

Preparation of Yeast Biomass

The selected 25 yeast cultures were swab inoculated onto malt extract agar plates, incubated at $28\pm 2^{\circ}\text{C}$ for 72 hrs and harvested with sterile saline. The cell suspensions were centrifuged at 7000 rpm for 20 minutes in a refrigerated centrifuge (Remi C-30, Mumbai) and the yeast biomass stored at 4°C in a refrigerator.

Proximate composition of the yeast biomass

Biochemical composition of the yeast biomass was analyzed to assess their nutritional quality. Protein was estimated by microkjeldhal method (Barnes, 1959) and lipid by phosphovanillin method following chloroform methanol extraction of the sample (Folch *et al.*, 1957) and carbohydrate by Roe (1955). Based on the nutritional quality analysis 14 yeast strains were selected for the feeding experiment (Fig.1).

Feeding Experiment with *F.indicus* Post Larvae

Experimental Animals

Post larvae (PL-21) of Indian white prawn, (*Fenneropenaeus indicus* H.Milne Edwards) of the size range 20-30 mg were brought to the laboratory from a commercial prawn hatchery in Kannamali, Kochi, India.

Experimental Feed Preparation

Powdered ingredients as given in Table 1 were mixed well into a dough with 100ml water. This was steamed for 10 minutes in an autoclave and pelletized using a

laboratory model pelletizer having 1mm die. Pellets were dried in an oven at 50⁰C for 18hrs. The pellets were broken into pieces of 4-5mm size. 14 different feeds were prepared incorporating the biomass of 14 yeast strains plus the control diet without the yeast biomass. Water stability of feed was checked by immersing pellets in seawater for 15 hrs and examining stability by visual observation. Feeds were stored in airtight polythene bags at -20⁰C in a freezer.

Proximate Composition of the Experimental Diets

Protein content of the experimental diets was determined by microkjeldhal method (Barnes, 1959) and lipid by chloroform-methanol extraction (Folch *et al.*, 1957). Ash was determined by incineration at 550⁰C in a muffle furnace for 5 hrs and moisture content by drying in an oven at 80⁰C to constant weight. Fiber content was determined by acid and alkali treatment following AOAC (1990). The nitrogen free extract (NFE) was computed by difference (Crompton and Harris, 1969) (NFE=100 - (% protein + % lipid + % fiber + % ash).

Feeding Schedule

Prawns were fed twice daily at 10 a.m. and 5 pm with fourteen different feeds including control diet at the rate of 10-15% of the body weight per day. Pre-weighed experimental diets were placed in petridishes in the tank. Faecal matter was removed by siphoning twice daily.

Rearing Facility

Fiber reinforced rectangular plastic (FRP) tanks of 30L capacity were used for the study. Water quality was monitored daily and was maintained as per Table (2). On alternate days after removing the faeces and

unconsumed feed, 50% of water was exchanged from all the experimental tanks. Aeration was provided from a 1HP compressor through air stones. Physico-chemical parameters like salinity, nitrogen and dissolved oxygen of the rearing water were estimated daily by following standard procedures (APHA, 1995).

Design of Experiment

The post larvae of *F. indicus* were maintained on control diet for a period of one week. The larvae were then stocked into 30L rectangular fiberglass tanks containing 20L seawater with 25 individuals per tank and reared on the experimental diets for 21 days. Feeding trials were conducted using triplicate tanks for each treatment.

Measurements

The initial body weight of the prawns in each rearing tank was recorded. For this they were weighed on a precision balance after being blotted free of water with tissue paper. The mean weight of all the prawns in a tank was calculated (mean±0.01g). After 21 days, final weights of all the prawns were measured and mean weight was found. Parameters including individual increase in weight (production), food conversion ratio (FCR), specific growth rate (SGR), relative growth rate (RGR), gross growth efficiency (GGE), and protein efficiency ratio (PER) were determined based on the data collected during the experimental period.

The formula used for calculating the growth parameters are given below:

Production = Final weight - Initial weight

FCR = Food consumed / Live weight gain

SGR = (In final weight - In initial weight) x

100 / days of feeding experiment

$RGR = (W2 - W1) / \text{Mean weight/No of days}$

$GGE = \{(W2 - W1) / \text{Food consumed}\} \times 100$

$PER = \text{Live weight gain/ protein consumed in dry weight}$

Challenge Experiment

After termination of the feeding experiment (21days) all treatment groups including the control, were maintained under the same rearing conditions. Challenge with white spot virus (WSSV) was performed through oral administration. For this, prawns were fed with white spot virus infected prawn flesh (*F. indicus* adult) in the morning (after a starvation period of 12 hrs) and evening *ad libitum* for one day ensuring availability of infected meat to all the prawns in the tank and then maintained on the corresponding experimental diets for the following days. All the rearing conditions were also maintained as earlier. Survival rates were recorded everyday for a period of 7 days. Mortality by WSSV infection was confirmed by checking the characteristic circular white spots on the carapace and other exoskeletal parts of the infected animal.

Data Analysis

The data obtained in the feeding experiments were subjected to one-way analysis of variance (ANOVA). When a significant difference was found among the various treatments, Duncan's multiple range tests were done to bring out the difference between the treatments means. The statistical analysis was performed using the SPSS 11 package for windows.

Results and Discussion

Proximate Composition of Yeast Biomass (SCP) and Feed

Proximate Composition of Yeast Biomass

Protein content of the yeast biomass of various strains belonging to different genera was found to be in the range 22-30% and the maximum was found in S169 (30.45%) belonging to *Debaryomyces* (Fig 1). No significant difference could be observed between the genera in biochemical composition. Lipid content of yeast biomass varied between 2 to 8.25% the maximum being in S28 (*Kluveromyces* sp.). There was no significant variation in the carbohydrate content in yeast biomass (22.36 to 29.68%) with a minimum in S48 (*Lodderomyces* sp.) and maximum in S70 (*Homoascus* sp.).

Proximate Composition of Feeds

Protein content of the feeds ranged from 40.2 to 55.4% with the maximum in F165 (55.4%) followed by F303 (53.9%). Lipid was maximum in F69 and F165 (11.2%) followed by F28, F87 and F434 (10.8%). Nitrogen Free Extract was maximum in the control feed C (36.8%). No significant variation could be obtained in the fiber content of various feeds and the value ranged from 1.9 to 2.2%. Ash content was higher in F434 (7.7%) followed by F186 and F303 (7.5%). Moisture content of the feeds ranged from 3.2 to 9.6% (Table 3).

Feeding Experiment

The data collected from the experiments were analyzed and the biogrowth parameters like production, food conversion ratio (FCR), specific growth rate (SGR), relative growth rate (RGR), gross growth efficiency (GGE), protein efficiency ratio (PER) were

determined. All the yeast biomass incorporated feeds supported better biogrowth parameters compared to the control feed. Performance of F8, F87, F165, F170, F186 and F303 was notable (Table 4). The highest production was recorded in prawns fed feed F 165 (115.93 mg) followed by F186 (103.48mg) and the lowest for control feed (32.70mg) (Fig.2).

Food conversion ratio (FCR) was found to be the best with feed F8 (0.61), followed by F186 (0.63) and F100 (0.68) (Fig.3). Specific growth rate (SGR) was found to be maximum for F186 (9.82) followed by F165 (8.59) and the lowest for control feed (3.24) (Fig.4). Gross growth efficiency (GGE) was found to be maximum for F8 (165.23) followed by F186 (158.52) and the lowest was recorded for F30 (68.74) (Fig.4). Relative growth rate (RGR) was highest for F186 (0.058) followed by F165 (0.057) and the lowest for F30 (0.022) (Fig.6). Protein efficiency ratio (PER) was found to be best with F8 (3.37) followed by F186 (3.29) (Fig.7).

Post challenge Survival

Post challenge survival is presented in Fig.3.3. No mortality was observed for prawns fed with feed F8, F165, F169, F186 and F434 (Fig.8). All the yeast incorporated feeds showed better survival compared to control feed. Death by (White Spot Virus) WSV infection was confirmed by the presence of white spots on the carapace of the infected prawns.

Statistical Analysis

Duncan's multiple range analysis of the various growth parameters affected by the different feeds showed that the performance of the yeast incorporated experimental feeds varied significantly from that of the control

feed. Within the various yeast incorporated feeds itself significant variation could be observed. Generally the performance of F8, F186, F87 and F100 was found to be best compared to other feeds.

Protein content of yeast biomass of various genera was found to be in the range of 22-30% and the maximum was encountered for S169 (30.45%) belonging to *Debaryomyces*. Brown *et al.* (1996) found about 21% protein in *Debaryomyces hansenii*, and 42% *Candida utilis*. Han *et al.* (1976) recorded 44.3% protein in *Candida utilis*. However, according to Kamel and Kawano (1986) *Candida* sp. contained only 34.9% protein. In this study *Candida* was found to contain lower protein content (25-28%) when compared to earlier studies. As per Brown *et al.* (1996) various yeast strains of *Dipodascus* sp. contained 25-30% protein which is in agreement with the report for *Dipodascus* (26.5%) isolated in the present study. In *Torula* yeast 46% protein was recorded by Olivera Novoa *et al.* (2002) whereas in the present study only 28% could be noticed. *Saccharomyces* sp. was found to contain larger quantity of protein (48-83%) by Kamel and Kawano (1986) whereas Brown *et al.* (1996) reported only 29% protein.

Lipid content of yeast biomass was found to be in the range 2 to 6.78% which is found to be almost similar with the earlier reports (Kamel and Kawano, 1986 and Brown *et al.* 1996) where a range of 1.05 to 7.7 was noted. However, Sanderson and Jolly (1994) have reported a very high content of fat (23%) in *Phaffia*. As per the literature, carbohydrate content in yeasts ranged from 21 to 39%. In the present study the amount of carbohydrate varied from 22.36 to 29.68%. This high carbohydrate content make yeast SCP a good carbon source for animal feeds.

Table.1 Rearing Conditions and Water Quality Parameters

Initial body weight (average)	20-30 mg
Stocking density	25 prawns/tank
Tank capacity	30 L
Feeding level	10-15% body weight
Feeding frequency	twice daily
Feeding period	21 days
Water temperature	28-30°C
pH	7-7.5
Salinity	26-28ppt
NH ₃	0.01-0.02 mgL ⁻¹
NO ₃	Below detectable level
NO ₂	0.01 mgL ⁻¹
Dissolved O ₂	7-8 mgL ⁻¹

Table.2 Composition of Experimental Diets

Ingredients	Control diet g	Experimental diet g
Prawn shell powder	10	10
Yeast ^a	-	20
Fish meal	30	30
Ground nut oil cake ^b	8	8
Soybean meal ^c	10	10
Maida ^d	8	8
Rice bran ^e	10	10
Vitamin and mineral mix ^f	2	2
Agar	2	2
Carboxy methyl cellulose	20	-
Water	100 ml	100 ml

Table.3 Proximate Composition of the Experimental Feeds

Feed	Proximate composition (%on dry weight basis)					
	Protein	Lipid	Fiber	Ash	Moisture	NFE*
Control	40.2	8.1	2.0	7.2	5.8	36.8
F8	44.3	8.8	2.1	6.7	6.6	31.5
F28	47.6	10.8	2.2	6.8	5.2	27.4
F30	53.2	10.1	2.0	6.8	5.9	22.0
F69	50.2	11.2	2.0	5.7	9.6	21.3
F81	48.9	9.4	2.0	7.1	8.9	23.7
F87	47.4	10.8	2.1	6.2	6.7	26.8
F100	51.9	10.3	2.0	6.3	4.1	25.4
F165	55.4	11.2	2.0	5.4	5.1	20.9
F169	49.1	10.3	1.9	5.8	3.2	29.7
F170	48.4	10.2	2.1	6.9	5.2	27.2
F186	48.1	8.3	2.0	7.5	4.6	29.6
F303	53.9	10.0	2.0	7.5	5.9	20.7
F382	51.6	7.0	2.0	6.9	3.3	29.2
F434	49.8	10.8	2.0	7.7	5.9	23.7

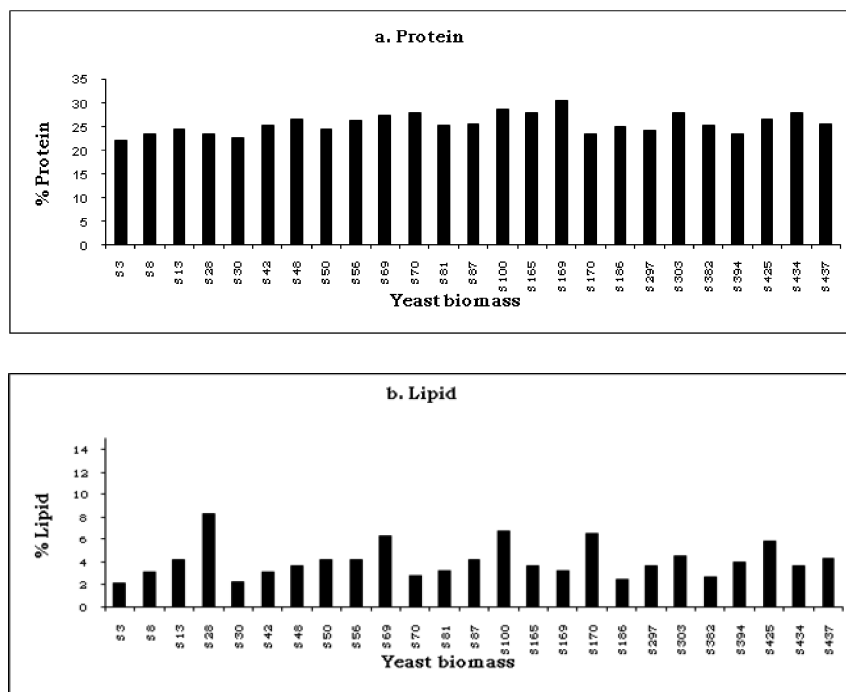
NFE - nitrogen free extract

Table.4 Relative position of various feeds with respect to their performance in terms of bio-growth parameters and percentage survival in *F. indicus* post larvae maintained on experimental diets (Four best feeds are given in Bold)

Parameter	PRO	FCR	SGR	GGE	RGR	PER	*Survival
Experimental Feeds	F 165	F 8	F 186	F 8	F 186	F 8	F 8
	F 186	F 186	F 165	F 186	F 165	F 186	F 100
	F 303	F 100	F 382	F 100	F 8	F 100	F 169
	F 8	F 87	F 8	F 87	F 170	F 87	F 186
	F 87	F 382	F 170	F 382	F 100	Control	F 434
	F 170	F 165	F 100	F 165	F 87	F 165	F 165
	F 100	F 81	F 87	F 81	F 303	F 382	F 170
	F 69	Control	F 303	Control	F 382	F 81	F 69
	F 169	F 170	F 81	F 170	F 69	F 170	F 303
	F 434	F 303	F 434	F 303	F 434	F 69	F 382
	F 81	F 169	F 69	F 169	F 81	F 169	F 30
	F 382	F 69	F 30	F 69	F 28	F 28	F 87
	F 28	F 28	F 28	F 28	F 169	F 303	Control
	F 30	F 434	F 169	F 434	Control	F 434	F 81
	Control	F 30	Control	F 30	F 30	F 30	F 28

*Survival : 7th day post challenge survival when infected with WSV

Fig.1 Mean (\pm S.D) Proximate Composition of Yeast Biomass



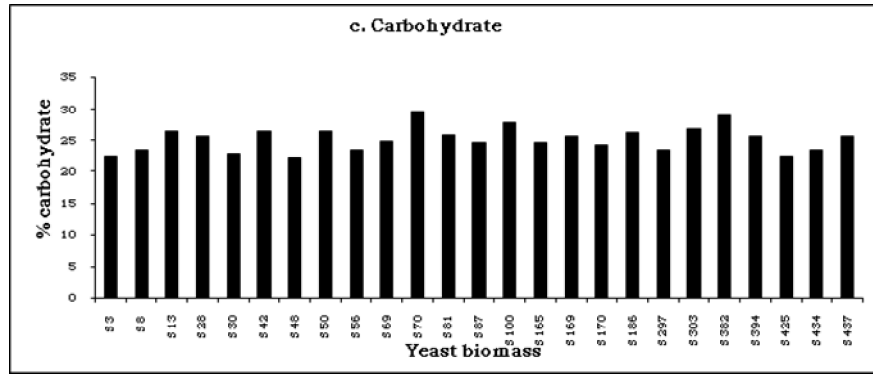


Fig.2 Mean (\pm S.D) Weight Gain (Production) obtained in *F.indicus* post larvae when fed various experimental feeds. Data at the same exposure time with different letters are significantly different ($p < 0.05$)

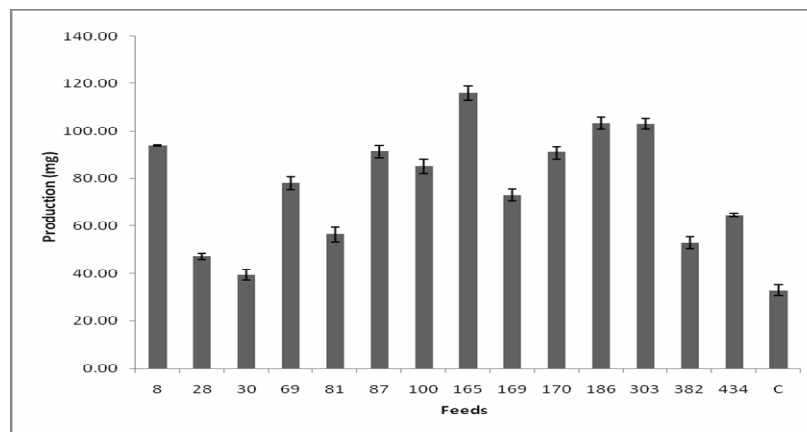
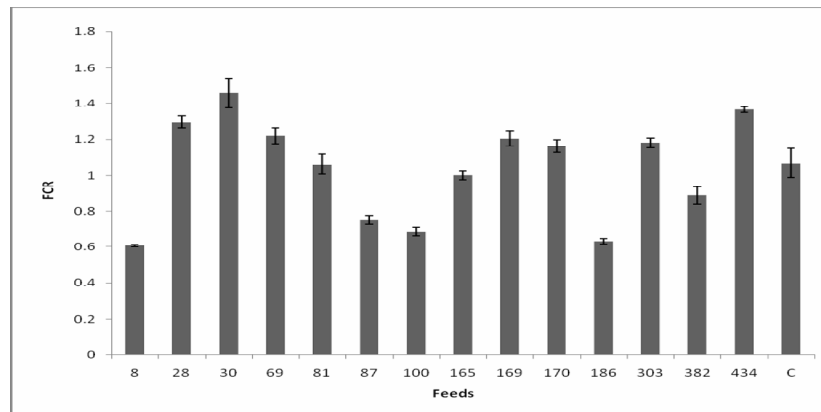
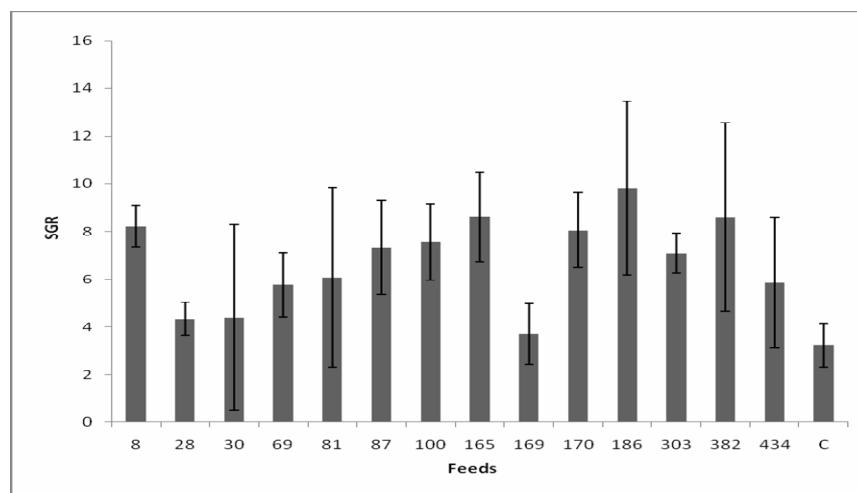


Fig.3 Mean (\pm S.D) phenoloxidase (PO) values of *F. indicus* fed on different experimental diets and challenged with WSSV (via diet). Data at the same exposure time with different letters are significantly different ($p < 0.05$)



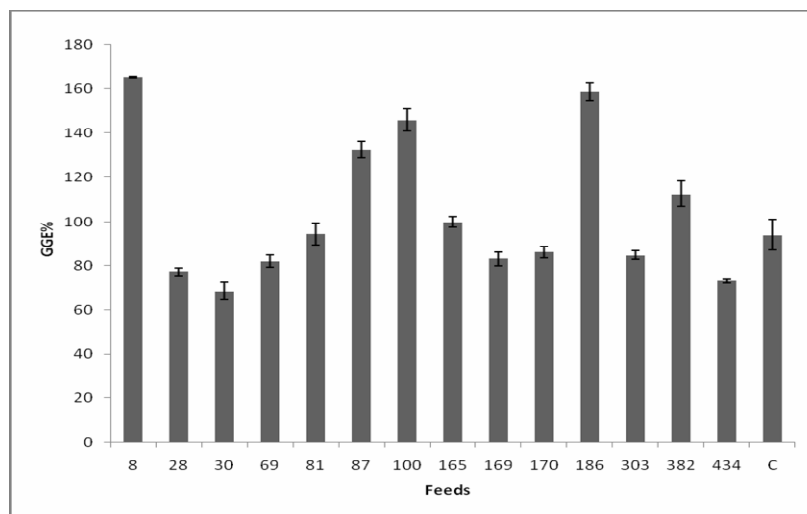
(0hr: Just before challenge, PC-1: Post challenge 1 day, PC-2: Post challenge 2 day, PC-3: Post challenge 3 day, PC-5: Post challenge 5 day, PC-7: Post challenge 7 day)

Fig.4 Mean (\pm S.D) Superoxide anion values of *F. indicus* fed on different experimental diets and challenged with WSSV (via diet). Data at the same exposure time with different letters are significantly different ($p < 0.05$)



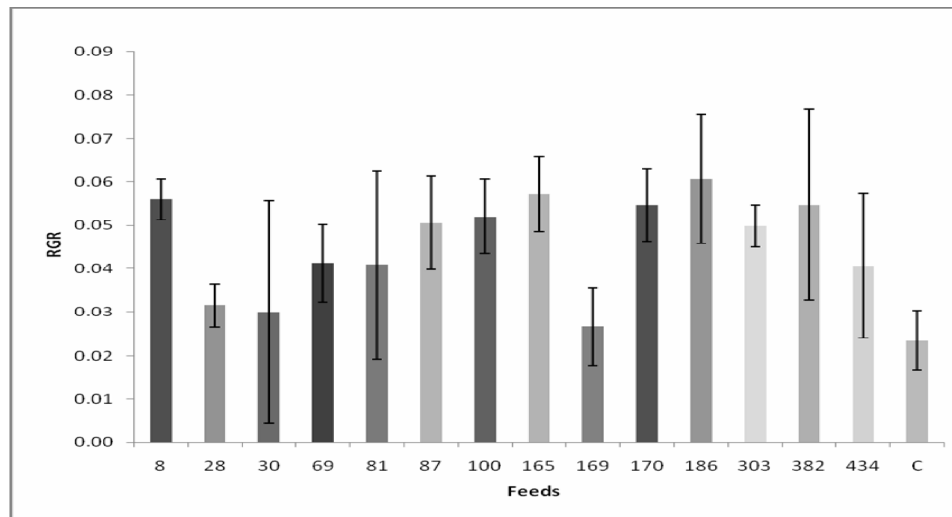
(0hr: Just before challenge, PC-1: Post challenge 1 day, PC-2: Post challenge 2 day, PC-3: Post challenge 3 day, PC-5: Post challenge 5 day, PC-7: Post challenge 7 day)

Fig.5 Mean (\pm S.D) Alkaline Phosphatase activity of *F. indicus* fed on different experimental diets and challenged with WSSV (via diet). Data at the same exposure time with different letters are significantly different ($p < 0.05$)



(0hr: Just before challenge, PC-1: Post challenge 1 day, PC-2: Post challenge 2 day, PC-3: Post challenge 3 day, PC-5: Post challenge 5 day, PC-7: Post challenge 7 day)

Fig.6 Mean (\pm S.D) Acid Phosphatase activity of *F. indicus* fed on different experimental diets and challenged with WSSV (via diet). Data at the same exposure time with different letters are significantly different ($p < 0.05$)



(0hr: Just before challenge, PC-1: Post challenge 1 day, PC-2: Post challenge 2 day, PC-3: Post challenge 3 day, PC-5: Post challenge 5 day, PC-7: Post challenge 7 day)

Fig.7 Mean (\pm S.D) Protein Efficiency Ratio (PER) obtained in *F.indicus* post larvae when fed various experimental feeds. Data at the same exposure time with different letters are significantly different ($p < 0.05$)

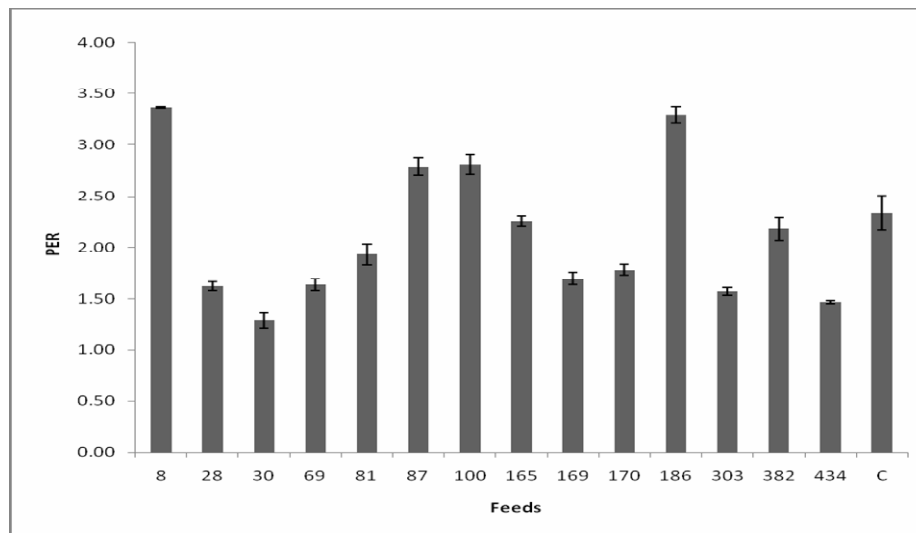
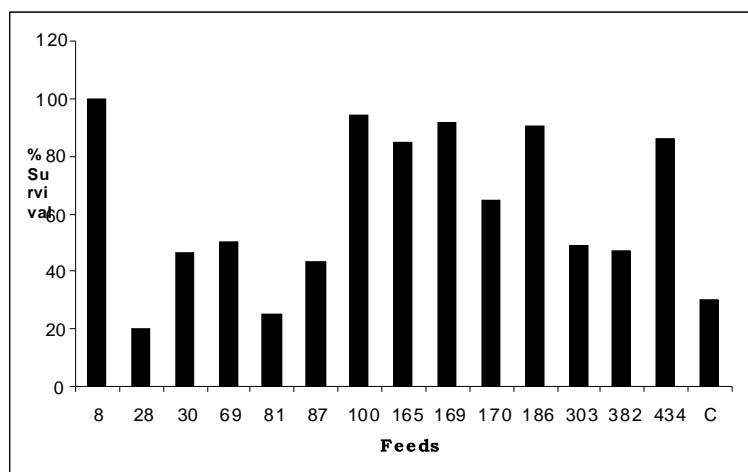


Fig.8 Mean (\pm S.D) Percentage survival of *F.indicus* post larvae when fed various experimental feeds. Data at the same exposure time with different letters are significantly different ($p < 0.05$)



The protein content of the feeds ranged from 44-55%. This range was found acceptable for optimum growth in penaeid prawns as shown by various earlier workers. Dietary protein has been reported as the most essential nutrient for the growth of prawns (Venkataramiah *et al.*, 1975; Alava and Lim, 1983). Penaeid shrimps require 35 to 40% protein, 8-10% fat rich in PUFA and 35% carbohydrate in their diet. Vitamins, minerals, fish oil, highly unsaturated fatty acids, phospholipids and cholesterol are essential additives to the basal diet (Ali, 1989) for optimal growth in shrimp. The protein quantity of a feed ingredient depends on several variables, digestibility and content of essential aminoacids, which are also crucial to biological value of the protein. Juveniles or adult penaeids have been shown to attain optimum growth on diets containing 22-60% protein (Hanson and Goodwin, 1977). In the present study, a part of protein in the feed is contributed by yeast protein. The nutritional value of the microorganisms used in aquaculture depends on their digestibility and assimilation

characteristics and the target animal. In the present study most of the yeast incorporated feeds supported better growth.

The quantity of lipid in the diet was not found to have much effect on the growth parameters. However, the influence of the qualitative composition of the lipids in the various yeasts cannot be ruled out. Microorganisms contain a diverse range of fatty acid composition and are rich sources of useful unsaturated fatty acids like PUFA (Brown *et al.*, 1996). Recommended lipid levels for commercial shrimp feeds range from 6 to 7.5% and a maximum level of 10% was suggested by Akiyama and Dominy (1989). Lipid content in the feeds ranged from 7 to 10.8%. Qualitative composition was not estimated and therefore the role of lipids in the performance of the feeds cannot be explained. Among the lipid components in the diet of shrimps, polyunsaturated fatty acids, phospholipids and sterols have received the most attention in crustacean lipid nutrition. Sheen and Chen (1993) found that growth of *P. monodon* fed iso-nitrogenous diets

supplemented with 8, 10 and 12% lipid was significantly higher than those with lower lipid content. Fatty acids are reported to promote growth in penaeids (Guary *et al.*, 1976). Millamena *et al.* (1988) noted greater growth in *Penaeus monodon* larvae that were fed lipid enriched *Artemia nauplii*. A qualitative analysis of the lipids in yeast biomass is essential to comment on its role as nutritional parameters.

Various studies with *Penaeus japonicus* have demonstrated that dietary phospholipids enhance growth and survival of larvae (Teshima *et al.*, 1982; Kanazawa *et al.*, 1985) and growth and stress resistance in post larval/ juvenile stages (Sandifer and Joseph, 1976; Levin and Sulkin, 1984; Kanazawa *et al.*, 1979a, b; Camara *et al.*, 1997; Kontara *et al.*, 1977). Watanabe *et al.* (1974) have reported that yellowtail fed diets with alternative protein sources replacing fish meal, had lower levels of plasma lipid components with increased susceptibility to infectious disease. This correlation between plasma lipid level to resistance and immunity has been further shown by Maita *et al.* (1998). Manomaitis (2001) determined that the crude protein requirement of newly released juveniles of red claw to be at least 40%. He also concluded that a diet of 30% should be utilized for 9 to 19 week red claw. The nutritional value of brewer's yeast *S. cerevisiae* has been studied in lake trout (Rumsey *et al.*, 1990), rainbow trout (Rumsey *et al.*, 1991a and b) and sea bass (Oliva-Teles and Goncalves, 2001) by comparing growth performance, feed efficiency, liver uricase and nitrogen retention.

References

Alami-Durante, H. *et al.* (1991). Supplementation of artificial diets for common carp (*Cyprinus carpio* L.)

larvae. *Aquaculture*.93,167-175.

Alava, V.R. & Lim, C.(1983). The quantitative dietary protein requirements of *Penaeus monodon* juveniles in a controlled environment. *Aquaculture* 30, 53-61.

APHA.1995. *Standard Methods for the Examination of Water and Wastewater*.19th Edition.

Atack, T. H. *et al.* (1979). The utilization of some single cell proteins by fingerling mirror carp (*Cyprinus carpio*). *Aquaculture*.18, 337-348.

Atack, T.H. *et al.* (1978). The evaluation of single cell proteins in the diet of rainbow trout. II. The determination of net protein utilization, biological values and true digestibility. Symp. Fin-fish Nutr. And Feed Technol., Hamburg, F.R.G., 20th June, 1978. E.I.F.A.C/78/Symp.E/59, FAO Access No. 41435, 21 pp.

Barnes, T.G.(1959). *Apparatus and methods in oceanography*. George Allen Unwin, New York. 125pp.

Bergstrom, E. (1979). Experiments on the use of single cell proteins in Atlantic salmon diets. In: Halver, J.E., Tiews, K. (Eds.).1979. *Finfish Nutrition and Fishfeed Technology*, Vol. I. Heenemann, Berlin, pp. 105-116.

Brown, M.R. *et al* (1996). Biochemical composition of new yeasts and bacteria evaluated as food for bivalve aquaculture. *Aquaculture* 143, 341-360.

Camara, M.R. *et al* (1997). Dietary phosphatidylcholine requirements in larval and postlarval *Penaeus japonicus* Bate. *Aquaculture Nutrition*3, 39-47.

Chen, S.C. & Liu, C.Y. (1971). Feeding experiment of grass prawn with artificial diets. *Taiwan Fish. Research Institute* 29, 1-21.

Coutteau, P. *et al* (1990). Baker's yeast as a

- potential substitute for live algae in aquaculture diets: *Artemia* as a case study. *J. World Aquaculture. Society* 21, 1-9.
- Coutteau, P. *et al* (1991). Manipulated yeast diets as a partial algal substitute for the nursery culture of the hard clam, *Mercenaria mercenaria*. *Special Publ. Eur. Aquacult. Soc.*, 14. Abstract in ASFA 1, 24 (6), 311-312.
- Coutteau, P. *et al* (1993). Manipulated yeast diets and dried algae as a partial substitute for live algae in the juvenile rearing of the Manila clam *Tapes philippinarum* and the Pacific oyster *Crassostrea gigas*. In: G. Barnabe and P. Kestemont (Editors), *Production Environment and Quality. Bordeaux Aquaculture '92, European Aquaculture Society Special Publication* 18, Ghent, pp, 1-9.
- Coutteau, P. *et al* (1994). Algal substitutes for the laboratory culture of the brine shrimp, *Artemia franciscana*. *Spec. Publ. Eur. Aquaculture Society* 19. Abstract in ASFA 1, 24 (6), 319.
- Crompton, E.W. & Harris, L.E., 1969. *Applied animal nutrition*, 2nd ed. *Freeman and Co.*, San Francisco. pp. 45-50.
- Dabrowski, K. *et al* (1983). Dry diet formulation study with common carp (*Cyprinus carpio* L.) larvae. *Z. Tierphysiol. Tierernahrg. U. Futtermittelkde.* 50, 40-52.
- Deshimaru, O. & Kuroki, M. (1975). Studies on a purified diet for prawn. V. Evaluation of casein hydrolysate as a nitrogen source. *Bulletin Japan Society Science Fish.* 41, 101-103.
- Folch, J. (1957). Simple method for the isolation and purification of total lipids from animal tissues. *J. Biological Chemistry.* 226, 497-509.
- Gohl, B. 1991. *Tropical Feeds*. FAO/Oxford Computer Journals LTD, Version 1.7.
- Han, Y.W. (1976). Growth of *Aureobasidium pullulans* on straw hydrolysate. *Applied and Environmental Microbiology* 32(6), 799-802.
- Hanson, J.A. & Goodwin, H.L. (1977). *Shrimp and prawn farming in the western hemisphere*. Dowden, Hutchinson and Ross Inc., Stroudsburg, Pennsylvania, USA.
- Heccht, T. & Viljoen, J.H. (1982). Observations on the suitability of various dry feeds for the commercial rearing of carp *Cyprinus carpio* larvae in South Africa. *Water SA*, 8, 58-65.
- Johnson, E.A. & Ann, G.-H. (1991). Astaxanthin from microbial sources. *Critical Review Biotechnology*, 11, 297-326.
- Kamel, S.M. & Kawano, T. (1986). Studies on mass culture of marine yeast *Candida* sp. for feeding zooplankton and shrimp larvae. *Proceedings Symposium Coastal Aquaculture* 4, 1217-1227.
- Kanazawa, A. *et al* (1979b). Relationship between essential fatty acid requirements of aquatic animals and the capacity for bioconversion of linolenic acid to highly unsaturated fatty acids. *Comparative Biochemistry and Physiology* 63B, 295-298.
- Kanazawa, A. *et al* (1985). Effects of dietary lipids, fatty acids and phospholipids on growth and survival of prawn (*Penaeus japonicus*) larvae. *Aquaculture* 50, 39-49.
- Kanazawa, A. *et al* (1979a). Effects of dietary linoleic and linolenic acids on growth of prawn. *Oceanological Acta* 2, 41-47.
- Kontara, E.K.M. *et al* (1977). Effect of dietary phospholipid on requirements for and incorporation of n-3 highly unsaturated fatty acid in post larval

- Penaeus japonicus* Bate. *Aquaculture* 158(3-4), 305-320.
- Lara-Flores, M. *et al* (2003). Use of the bacteria *Streptococcus faecium* and *Lactobacillus acidophilus*, and the yeast *Saccharomyces cerevisiae* as growth promoters in Nile Tilapia (*Oreochromis niloticus*). *Aquaculture* 216, 193-201.
- Lavens, P. (1989). Aliment pour aquaculture. International patents PCt/BE89/00009, EP-89870040.6.
- Lee, D.L. (1970). Study on digestion and absorption of protein in artificial feeds by four species of shrimp. *China Fish. Monthly* 208, 2-4.
- Levin, D.M. & Sulkin, S.D. (1984). Nutritional significance of long chain poly unsaturated fatty acids to the zoeal development of the brachyuran crab, *Eurypano peusdepressus* (Smith). *Journal Experimental Marine Biological Ecology* 81, 211-223.
- Lin, C.S. *et al*. (1981). Requirement of white fish meal protein in diet of grass shrimp, *Penaeus monodon*. *China Fish. Monthly*, 337, 7-13.
- Mahnken, C.V.M. (1991). Coho salmon farming in Japan. In: R.R. Stickney (Editor), *Culture of Salmonid Fishes*. CRC Press, Boca Raton, FL, pp. 131-149.
- Maita, M. *et al*. (1998). Correlation between plasma component levels of cultured fish and resistance to bacterial infection. *Fish Pathology*. 33(3), 129-133.
- Manomaitis, L. (2001). Assessment of the crude protein requirement of juvenile red claw cray fish (*Cherax quadricarinatus*). MSc Thesis, Auburn University, Auburn, AL.
- Millamena, O. M. *et al* (1988). Effects of various diets on the nutritional value of *Artemia* sp. as food for the prawn *Penaeus monodon*. *Marine Biology* 98, 217-221.
- Naessens-Foucquaert, E. *et al*. (1990). Successful culture of *P. monodon* and *P. vannamei* post larvae at production scale using artificial diets for live food replacement. In: World Aquaculture '90, 10-14 June 1990, Halifax, NS, Canada, Book of Abstracts. IMPRICO, Qubec, Canada, pp. 20.
- New, M.B. (1976). A review of dietary studies with shrimp and prawn. *Aquaculture* 9, 101-144.
- Novoa, O.M.A. *et al* (2002). Utilization of torula yeast (*Candida utilis*) as a protein source in diets for tilapia (*Oreochromis mossambicus* Peters) fry. *Aquaculture Nutrition*. 8, 257-264.
- Oliva-Teles & Goncalves, P. (2001). Partial replacement of brewer's yeast (*Saccharomyces cerevisiae*) in diets for sea bass (*Dicentrarchus labrax*) juveniles. *Aquaculture* 202, 269-278.
- Roe, J.H. (1955). The determination of sugar in the blood and spinal fluid with anthrone reagent. *Ibid*, 335-343.
- Roques, C. & Dussert, L. (1991). The interest of live yeast supplementation in aquaculture and its improving effect on feed conversion. Spec. Publ. Eur. Aquacult. Soc. 14. Abstract in ASFA 1, 24(6), 305.
- Rumsey, G.L., *et al* (1990). Use of dietary yeast *Saccharomyces cerevisiae* nitrogen by lake trout. *Journal World Aquaculture Society* 21, 205-209.
- Rumsey, G.L. *et al* (1991a). Effect of high dietary concentrations of brewer's dried yeast on growth performance and liver uricase in rainbow trout (*Oncorhynchus mykiss*). *Animal Feed Science Technology* 33, 177-183.
- Rumsey, G.L. *et al* (1991b). Digestibility and energy values of intact, disrupted extracts from brewer's dried yeast fed to rainbow trout (*Oncorhynchus mykiss*). *Animal Feed Science*

- Technology* 33, 185-193.
- Sanderson, G.W.& Jolly, S.O.(1994). The value of *Phaffia* yeast as feed ingredient for salmonid fish.*Aquaculture*124, 193-200.
- Sandifer, P. A. & Joseph, J.D.(1976). Growth responses and fatty acid composition of juvenile prawns (*Marcobrachium rosenbergii*) fed a prepared ration augmented with shrimp head oil. *Aquaculture*8, 129-138.
- Schulz, E. & Oslage, H.J.(1976). Composition and nutritive value of single cell protein (SCP).*Animal Feed Science & Technology* 1, 9-24.
- Sheen, S.S. & Chen, J. C.(1993). The feasibility of extruded rice in shrimp feed to replace wheat flour for tiger prawn, *Penaeus monodon*. *Journal of Fisheries Society of Taiwan*20(1), 65-72.
- Shiau, S.Y. *et al* (1991). Optimal dietary protein level of *Penaeus monodon* juveniles reared in seawater and brackish water. *Nippon Suisan Gakkaishi*, 57(4), 711-716.
- Spinelli, J. *et al* (1978). Alternative sources of proteins for fish meal in salmonid diets.Symposium on Fin-fish Nutrition& Feed Technology, Hamburg, F.R.G., 20 June 1978. E.I.F.A.C./78/Symp: E/27, FAO, Rome, FAO Access No.41409, 21pp.
- Ting, Y.Y.(1970). Protein digestibility of several feeds on grass shrimp. *Taiwan Fisheries Research Institute* 16,119-126.
- Van der Meeren, T.(1991). Production of marine fish fry in Norway. *World Aquaculture* 22(2) , 37-40.
- Venkitaramiah, A. *et al* (1975). Effect of protein level and vegetable matter on growth and food conversion efficiency of brown shrimp. *Aquaculture* 6, 115-125.
- Watanabe, T. *et al* (1974).Requirement of rainbow trout for essential fatty acids.*Bulletin of Japanese Society of Fish.*41, 493-499.

How to cite this article:

Pathissery J. Sarlin and Rosamma Philip.2016. Marine yeasts as feed supplement for Indian white prawn *Fenneropenaeus indicus*: Screening and Testing the Efficacy. *Int.J.Curr.Microbiol.App.Sci.* 5(1): 55-70. doi: <http://dx.doi.org/10.20546/ijcmas.2016.501.005>